### 521 CMR 24.00: **RAMPS**

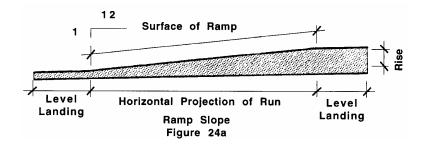
## 24.1 **GENERAL**

Any part of an *accessible route* with a slope greater than 1:20 (5%) shall be considered a *ramp* and shall comply with the requirements of 521 CMR 24.00

### 24.2 **SLOPE AND RISE**

Ramps shall have the least possible slope.

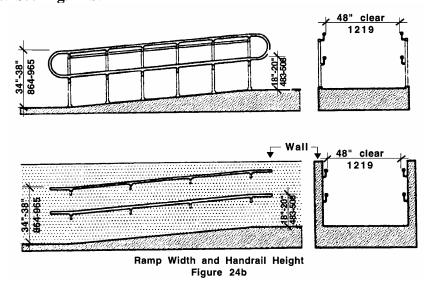
- 24.2.1 The least possible slope should be used for any ramp. The maximum slope of a *ramp* shall be 1:12 (8.3%). (There is no tolerance allowed on slope, Refer to **521 CMR 2.4.4d**)
- 24.2.2 The maximum rise for any run shall be 30 inches (30'' = 762mm). See **Fig. 24a**.



Exceptions: A slope between 1:10 (10%) and 1:12 (8.3%) is allowed for a single rise of a maximum three inches (3'' = 76 mm).

#### 24.3 **CLEAR WIDTH**

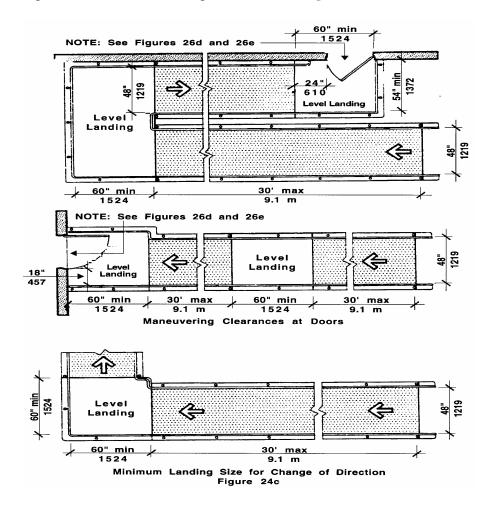
The minimum *clear* width of a *ramp* shall be 48 inches (48" = 1219 mm), measured between the railings. *See* **Fig. 24b**.



### 24.00: **RAMPS**

#### 24.4 LANDINGS

*Ramps* shall have landings for turning and resting. At a minimum, landings shall be located at the bottom and the top of each ramp and each ramp run, and whenever a ramp changes direction. The maximum length of a ramp run between landings shall not exceed 30 feet (30' = 9m). Landings shall have the following features: See **Fig. 24c**.



- 24.4.1 General: Landings shall be *level* and unobstructed by projections and door swings, except as permitted by **521 CMR 24.4.6**.
- 24.4.2 Width: The landing shall be at least as wide as the *ramp* run leading to it.
- 24.4.3 Length: The landing length shall be a minimum of 60 inches (60" = 1524mm) *clear*.
- Dimensions for turning: If *ramps* change direction at landings, the minimum landing size shall be 60 inches by 60 inches (60" by 60" = 1524mm by 1524mm). *See* **Fig. 24c**.
- Doorways at Landings: If a doorway is located at a landing, then the *level* area in front of the doorway shall also comply with maneuvering clearances in **Fig. 26d and 26e**.

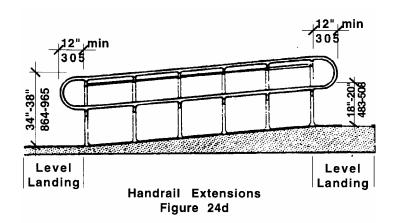
#### 521 CMR: ARCHITECTURAL ACCESS BOARD

### 24.00: **RAMPS**

#### 24.5 HANDRAILS

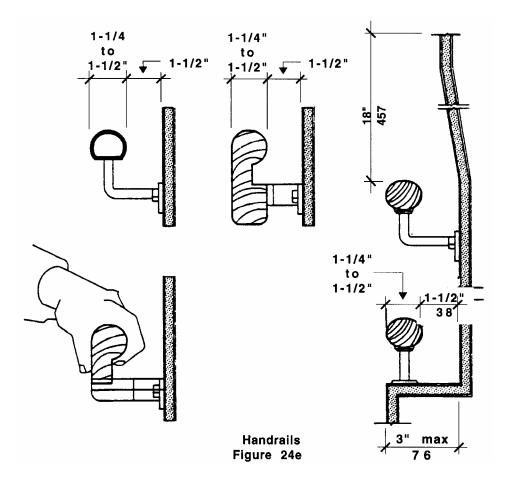
Handrails shall be provided at all *ramps*. Handrails shall have the following features:

- 24.5.1 Location: Handrails shall be provided along both sides of *ramp* segments.
- 24.5.2 Heights: Handrails shall be provided in pairs, one at a height between 34 inches and 38 inches (34" 38" = 864mm 965mm), and a lower one at a height between 18 and 20 inches (18"- 20" = 457mm 508mm), measured vertically from the surface of the *ramp* to top of handrail.
- 24.5.3 Continuous surface: Handrails shall be continuous without interruption, except by doorways and openings, so that a hand can move from end to end without interruption.
- Extensions: Handrails shall extend at least 12 inches (12" = 305mm) beyond the top and bottom of the *ramp* and shall be parallel with the floor or ground surface (*See* **Fig. 24d**), except where the extension would cause a safety hazard.



- 24.5.5 Size: Handrails shall have a circular cross section with an outside diameter of 1¼ inches (32mm) minimum and two inches (51mm) maximum.
- 24.5.6 Shape: The handgrip portion of the handrail shall be round or oval in cross-section. *See* **Fig. 24e**.
- 24.5.7 Surface: The gripping surface shall be free of any sharp or abrasive *elements*.
- Clearance: When a handrail is mounted adjacent to a wall, the *clear space* between the handrail and the wall shall be  $1\frac{1}{2}$  inches ( $1\frac{1}{2}$ " = 38mm). Handrails may be located in a wall recess if the recess is a maximum of three inches (3" = 76mm) deep and extends at least 18 inches (18" = 457mm) above the top of the rail. *See* **Fig. 24e**.

### 24.00: **RAMPS**



- 24.5.9 End condition: Ends of handrails shall be either rounded or returned smoothly to floor, wall, or post.
- 24.5.10 Handrails shall not rotate within their fittings.

### 24.6 CROSS SLOPE

The *cross slope* of *ramp* surfaces shall be no greater than 1:50 (2%)

### 24.7 **SURFACES**

*Ramp* surfaces shall be stable, firm, and slip resistant. *Ramps* may be carpeted only if carpeting is installed in accordance with **521 CMR 29.3**, **Carpets**.

## 24.8 **EDGE PROTECTION**

*Ramps* and landings with drop-offs shall have edge curbs, walls, railings, or projecting surfaces that prevent people from slipping off the *ramp*. Edge curbs shall be a minimum of two inches (2'' = 51 mm) high.

# 521 CMR: ARCHITECTURAL ACCESS BOARD

## 24.00: **RAMPS**

# 24.9 **OUTDOOR CONDITIONS**

Outdoor *ramps* and their approaches shall be designed so that water will not accumulate on walking surfaces. If gratings are used to disperse water, they shall comply with **521 CMR 22.00: WALKWAYS**.

# 24.10 **CIRCULAR RAMPS**

Circular ramps are not permitted, except with the approval of this Board.